





4V T00LS	4-5
PWRCORE 20™ POWER TOOLS	6-29
PWRCORE 20™ OPE TOOLS	30-36
PWRCORE 20™ BATTERIES & CHARGERS	37-41
ACCESSORIES	42
WARRANTY & SERVICE	43





4V SCREWDRIVERS

Your go-to tool to get into tight spaces.









SD5618E-02 SCREWDRIVER KIT

Features

EASY BIT STORAGE

2 POSITIONS

Pivot setting to twist the handle

USB CHARGER

Micro-USB charger can be connected to other USB devices

Better visibility of work area





Specification

Voltage	4V
huck	6.35 mm
No-load Speed	220 RPM
Battery Type	Integrated Li-Ion
let Weight	0.4 kg
Forward/Reverse Indicator	YES

Includes

- · 4V Screwdriver
- · Magnetic Bit Holder
- · 9pcs Bit Set
- · USB Charging Cable
- · USB Charger









SD5612E-00 SCREWDRIVER KIT

Features

PATENTED CIRCUIT SENSOR™ TECHNOLOGY

Safely detects electrical current in outlets, switches and fixtures

CINCH LOCK COLLET

Fast and convenient bit Changes

FORWARD & REVERSE COLLAR

Easily change bit direction with a twist of the collar

AUTO SPINDLE LOCK

Bit locks for convenient manual use

INTEGRATED RECHARGEABLE LITHIUM-ION BATTERY

Micro USB charging

DUAL LED LIGHTS

Improves use in low light, with after glow

Specification

Voltage	4V
Collect Size	6.35 mm
No-load Speed	230 RPM
Battery Type	Integrated Li-lon
Battery Capacity	1.3 Ah

Includes

- · 4V Screwdriver with Circuit Sensor™ Technology
- · USB Charging Cable
- · 9pcs Bit Kit
- · Magnetic Insert Bit Holder

PWRCORE 20TM

This lineup offers a range of full-size tools, plus the benefits of our patented $\textbf{PWR} \textbf{CORE } 20^{\text{TM}} \textbf{ lithium battery}.$







DIGITAL BRUSHLESS MOTOR

Provides high performance and extended tool life.*

*Not on all Products



PWRCORE 20[™] LITHIUM

Patented battery technology stays cooler and maximises power, so you get longer run times and 2x the battery life.



Auto**PWR**JUMP CHARGER

 AutoPWRJUMP™ boosts the battery power in 6 minutes giving enough power to drive up to 100 screws.*

sed on 2.5Ah battery



PWRCORE 20" SYSTEM

Cutting, sanding, drilling, driving – SKIL 20V system has it covered and keeps growing.



13MM DRILL DRIVER

DL5293E-00 SKIN **DL5293E-20** KIT











13MM DRILL DRIVER

DL5275E-00 SKIN **DL5275E-20** KIT









Features

BRUSHLESS MOTOR

More power, more efficiency and longer lifetime

13MM SINGLE-SLEEVE, KEYLESS METAL CHUCK

For fast and easy bit changes

17+1 TORQUE SETTING

Precise screw driving plus full lock-up position for drilling

HIGH/LOW SPEED SETTING

Set to high speed for efficiency and low speed for higher torque

LED LIGHT

Turns on with trigger, stays lit for 10 seconds after release

Specification

Motor	Brushless
Chuck	13mm Keyless with Auto Spindle Lock
Torque	60 Nm
Speed	Low 0-480, High 0-1800 RPM
Clutch Setting	17+1
Length	182 mm

Features

13MM SINGLE-SLEEVE, KEYLESS METAL CHUCK

For fast and easy bit changes

17+1 TORQUE SETTING

Precise screw driving plus full lock-up position for drilling

VARIABLE SPEED TRIGGER

Precision speed control

HIGH/LOW SPEED SETTING

Set to high speed for efficiency and low speed for higher torque

FORWARD/REVERSE LED INDICATOR

Check driving direction at a glance

LED LIGHT

Turns on with trigger, stays lit for 10 seconds after release

Specification

Chuck	13mm Keyless with Auto Spindle Lock
Torque	50 Nm
Speed	Low 0-420, High 0-1450 RPM
Clutch Setting	17+1
Length	191 mm

Skin Includes Kit Includes

- · Drill Driver · Drill Driver
- · Double-End Bit · 2pcs 20V 2.5Ah Battery
- · Belt Clip · Fast Charger
 - · Double-End Bit
 - · Belt Clip

Skin Includes Kit Includes

- · Drill Driver · Drill Driver
- · Double-end Bit · 2pcs 20V 2.5Ah Battery
- · Belt Clip · Fast Charger
 - · Double-end Bit
 - · Belt Clip



13MM HAMMER DRILL

HD5294E-00 SKIN **HD5294E-20** KIT











13MM HAMMER DRILL

HD5278E-00 SKIN **HD5278E-20** KIT









Features

BRUSHLESS MOTOR

More power, more efficiency and longer lifetime

13MM SINGLE-SLEEVE, KEYLESS METAL CHUCK

For fast and easy bit changes

17+1 TORQUE SETTING

More settings for maximum control

3-IN-1 MULTI-FUNCTION

Quickly transition between drill, hammer drill and driving modes

HIGH/LOW SPEED SETTING

Set to high speed for efficiency and low speed for higher torque

LED LIGHT

Turns on with trigger, stays lit for 10 seconds after release

Skin Includes

· Hammer Drill

· Hammer Drill

· Double-End Bit

· 2pcs 20V 2.5Ah Battery

Kit Includes

· Belt Clip

· Fast Charger · Double-End Bit

· Belt Clip

Specification

Motor	Brushless
Chuck	13mm Keyless Metal Ratcheting Chuck
Torque	60 Nm
Speed	Low 0-480, HIGH 0-1800 RPM
Impact Rate	0-7200/0-27000 IPM
Clutch Setting	17+1
Length	194 mm

Features

13MM SINGLE-SLEEVE, KEYLESS METAL CHUCK

For fast and easy bit Changes

17+1+1 TORQUE SETTING

17 torque settings for precise screw driving plus 1 setting for regular drilling and 1 for hammer drilling

3-IN-1 MULTI-FUNCTION

Quickly transition between hammering drilling and screw driving modes

HIGH/LOW SPEED SETTING

Set to high speed for efficiency and low speed for higher torque

FORWARD/REVERSE LED INDICATOR

Check driving direction at a glance

LED LIGHT

Turns on with trigger, stays lit for 10 seconds after release

Skin Includes Kit Includes

· Hammer Drill

· Hammer Driver

· Double-end Bit

· 2pcs 20V 2.5Ah Battery

· Belt Clip

 $\cdot \, \mathsf{Fast} \, \, \mathsf{Charger}$

· Double-end Bit

· Belt Clip

Specification

Chuck	13mm Keyless Ratcheting Chuck
Torque	55 Nm
Speed	Low 0-420, High 0-1450 RPM
Impact Rate	Low 0-6300, High 0-21750 IPM
Clutch Setting	17+1+1
Length	203 mm















Features

BRUSHLESS MOTOR

More power, more efficiency and longer lifetime

POWERFUL PERFORMANCE

Hammers through materials like concrete and masonry

DEPTH ROD

Precise drilling depth adjustment

CONSTANT SPEED

Ensures efficiency even under higher load

SDS PLUS CHUCK

Allows easy and secure bit changes

4-MODE SETTING

Transition between Drill, Hammer Drill, Chisel, and Chisel Alignment

AUXILIARY HANDLE

Provides anti-vibration and added drilling flexibility

Specification

Motor	Brushless
Chuck	SDS+
Speed	0-1400 RPM
Impact Rate	0-4500 IPM
Impact Force	2J
Switch	Variable Speed
Length	284mm

Includes

- · Rotary Hammer
- · Depth Rod
- · Side Handle

Features

3-IN-1

RH1702E-00 ROTARY HAMMER SKIN

POWERFUL PERFORMANCE

Hammers through materials like concrete and masonry

SPEED CONTROL

Pre-selection for optimal control when drilling

MULTI-FUNCTION CHUCK

Compatible with SDS Plus drilling bit and 1/4" hex bit

THREE TOOLS IN ONE

Combines hammer drill, drill and screwdriver into one tool

DIRECTION INDICATORS

Forward/reverse LED indicator to determine driving direction

Turns on with trigger, stays lit for 10 seconds after release

Specification

Chuck	SDS+ & Hex
Speed	0-900 RPM
Impact Rate	0-5000 IPM
Impact Force	1J
Chuck Capacity	13 mm
Length	276 mm

Includes

- · Cordless Rotary Hammer
- · Keyless Chuck
- · 75mm Bit Holder
- · 10pcs Bits Set

13MM IMPACT WRENCH SKIN

IW5739E-00











Features

BRUSHLESS MOTOR

More power, more efficiency and longer lifetime

1/2" SQUARE ANVIL WITH FRICTION RING

For quick and easy socket Changes

250Nm TORQUE

Power for tightening or loosening

VARIABLE SPEED TRIGGER

For precision speed control

TWO SPEEDS WITH REVERSE CONTROL MODE

Reverse Control Mode stops reverse rotation and impact in seconds once the fastener is Loosened

LED LIGHT

Turns on with trigger, stays lit for 10 seconds after release

Includes

- · Impact Wrench
- · Belt Clip
- · 1/4" Hex Adaptor

Specification

Motor	Brushless
Anvil	1/2" ANVIL WITH FRICTION RIN
Torque	250 Nm
Speed	0-2100/0-2400 RPM
Impact Rate	0-2800/0-3200 IPM
Length	158 mm



1/4 IN. HEX IMPACT DRIVER SKIN

ID5739E-00











Features

BRUSHLESS MOTOR

More power, more efficiency and longer lifetime

1/4 INCH HEX COLLET

Fast, easy bit changes

HIGH TORQUE

Effortless driving and removing of screws and bolts

COMPACT DESIGN

Lightweight handling

VARIABLE SPEED TRIGGER

Precision speed control

CONTROL MODE

Eliminates screw "Cam Out" & "Cross Threading"

2-SPEED TORQUE SETTING

Allows for a wide range of fastening

LED LIGHT

Turns on with trigger, stays lit for 10 seconds after release

Includes

- · Impact Driver
- · PH2 Bit
- · Belt Clip

Specification

Motor	Brushless
Collet	1/4 inch Hex Collet
Torque	250 Nm
Speed	Low 0-1700, High 0-2700 RPM
Impact Rate	Low 0-2400, High 0-3400 IPM
Trigger	Variable Speed
Length	147 mm

1/4 IN. HEX IMPACT DRIVER SKIN

ID5727E-00









Features

1/4 INCH HEX COLLET

Fast, easy bit changes

HIGH TORQUE

Effortless driving and removing of screws and bolts

COMPACT DESIGN

Lightweight handling

VARIABLE SPEED CONTROL

Full control for a variety of projects

FORWARD/REVERSE LED INDICATOR

Check driving direction at a glance

LED LIGHT

Turns on with trigger, stays lit for 10 seconds after release

Includes

- · Impact Driver
- · PH2 Bit
- · Belt Clip

Specification

1/4 INCH HEX COLLET
140 Nm
0-2500 RPM
0-3200 IPM
Variable Speed
152 mm





Features

BRUSHLESS MOTOR

More power, more efficiency and longer lifetime

13MM SINGLE-SLEEVE, KEYLESS METAL CHUCK

For fast and easy bit changes

17+1 TORQUE SETTING

More settings for maximum control

3-IN-1 MULTI-FUNCTION

Quickly transition between drill, hammer drill and driving modes $% \left(1\right) =\left(1\right) \left(1\right) \left($

CB7483E-20 DRILL DRIVER & IMPACT DRIVER KIT

HIGH/LOW SPEED SETTING

Set to high speed for efficiency and low speed for higher torque $\mbox{\bf LED \, LIGHT}$

Turns on with trigger, stays lit for 10 seconds after release













Features

BRUSHLESS MOTORMore power, more efficiency and longer lifetime

1/4 INCH HEX COLLET

Fast, easy bit changes

HIGH TORQUE

Effortless driving and removing of screws and bolts

COMPACT DESIGN

Lightweight handling

VARIABLE SPEED TRIGGER

Precision speed control

CONTROL MODE

Eliminates screw "Cam Out" & "Cross Threading"

2-SPEED TORQUE SETTING

Allows for a wide range of fastening

LED LIGHT

Turns on with trigger, stays lit for 10 seconds after release

Specification

Hammer Drill		
Motor	Brushless	
Chuck	13mm Keyless Metal Ratcheting	
Torque	60 Nm	
Speed	Low 0-480, High 0-1800 RPM	
Impact Rate	0-7200/0-27000 IPM	
Clutch Setting	17+1	
Length	194 mm	
Impact driver		
Motor	Brushless	
Collet	1/4 inch Hex Collet	
Torque	250 Nm	
Speed	Low 0-1700, High 0-2700 RPM	
Impact Rate	High 0-3400 IPM	
Trigger	Variable Speed	
Length	147 mm	

Includes

- · Hammer Drill
- · Impact Driver
- · 2pcs 20V 2.5Ah Battery
- · Fast Charger
- · Soft Bag
- · Double-end Bit
- Double-ella bit
- · PH2 Bit
- · 2pcs Belt Clip











SPINDLE

Features

13MM SINGLE-SLEEVE, KEYLESS CHUCK

For fast and easy bit changes

17+1 TORQUE SETTING

Precise screw driving plus full lock-up position for drill

CB7462E-20 DRILL DRIVER & IMPACT DRIVER KIT

VARIABLE SPEED TRIGGER

Precision speed control

HIGH/LOW SPEED SETTING

Set to high speed for efficiency and low speed for higher torque

FORWARD/REVERSE LED INDICATOR

Check driving direction at a glance

LED LIGHT

Turns on with trigger, stay lit for 10 seconds after release

Features

1/4 INCH HEX COLLET

Fast, easy bit changes

HIGH TORQUE

Effortless driving and removing of screws and bolts

COMPACT DESIGN

lightweight handling

VARIABLE SPEED CONTROL

Full control for a variety of projects

FORWARD/REVERSE LED INDICATOR

Check driving direction at a glance

I FD I IGHT

Turns on with trigger, stays lit for 10 seconds after release

Specification

Drill Driver	
Chuck	13mm Keyless with Auto Spindle Lock
Torque	50 Nm
Speed	Low 0-420, High 0-1450 RPM
Clutch Setting	17+1
Length	191 mm
Impact driver	
Collet	1/4 inch Hex Collet
Torque	140 Nm
Speed	0-2500 RPM
Impact Rate	0-3200 IPM
Trigger	Variable Speed
Length	152 mm

Includes

- · Drill Driver
- · Impact Driver
- · 2pcs 20V 2.5Ah Battery
- · Fast Charger
- · Soft Bag
- · Double-End Bit
- · PH2 Bit
- · 2pcs Belt Clip



JS8202E-00 JIG SAW SKIN









Features

BRUSHLESS MOTOR

More power, more efficiency and longer lifetime

VARIABLE SWITCH WITH BRAKE

Allows for maximum control and a precise finish

TOOL-FREE BEVEL ADJUSTMENT

Quickly adjust the shoe for a perfectly angled cut

4-STAGE ORBITAL FUNCTION

Smooth cutting ability across different materials and applications with up to 3,000 strokes per minute

TOOL-FREE BLADE CLAMP

Easily replace and secure saw blades in seconds

BLOWER SWITCH

Keeps line of sight clear for cutting

LED LIGHT

Turns on with trigger, stays lit for 10 seconds after release

Specification

Motor	Brushless
Blade Compatibility	U-shank and T-shank Blades
Speed	0-3000 SPM
Stroke Length	25.4 mm
Bevel Capacity	0-45°
Length	213 mm



Includes

- Metal Fine Blade
- · Wood Curve Blade
- Parallel Guide
- · Vacuum Adaptor

- · Jig Saw
- · Softwood Fine Blade

VARIABLE SWITCH WITH BRAKE

Maximum control for cleaner cuts on various projects

TOOL-FREE BEVEL ADJUSTMENT

Quickly adjust the shoe for a perfectly angled cut

4-STAGE ORBITAL FUNCTION

Correct setting for different materials

TOOL-FREE BLADE CLAMP

Easily replace and secure saw blade

LED LIGHT

Features

Turns on with trigger, stays lit for 10 seconds after releasee

Specification

Blade Compatibility	U-shank and
	T-shank blades
Speed	0-2800 SPM
Stroke Length	23 mm
Shoe	Pivoting
Length	213 mm

JS8203E-00 JIG SAW SKIN



Includes

- · Cordless Jig Saw
- · Softwood Fine Blade
- · Metal Fine Blade
- · Wood Curve Blade
- · Metal Coarse Blade
- · Hardwood Medium Blade
- · Vacuum Adaptor















Features

BRUSHLESS MOTOR

More power, more efficiency and longer lifetime

0-50° BEVEL CAPACITY

Easily achieve the most commonly cut angles

QUICK CUTTING DEPTH ADJUSTMENT

Make adjustments quickly for better Accuracy

HIGH CUTTING DEPTH UP TO 61MM

SPINDLE LOCK

For quick and secure blade changes

LED LIGHT W/PRELIGHT & AFTERGLOW

See work clearly

DUST PROTECTED BEARING - DURABLE

Specification

Motor	Brushless
Speed	5400 RPM
Blade	165 mm/24T
Arbor	16 mm
Bevel Capacity	0-50°
Sawing Capacity at 90°	61 mm
Sawing Capacity at 45°	43 mm
Length	320 mm

Includes

- · 165mm Circular Saw
- · 24-Tooth Carbide Blade
- · Parallel Guide
- · Hex Key
- · Vacuum Adaptor











RS5884E-00 RECIPROCATING SAW SKIN

Features

BRUSHLESS MOTOR

More power, more efficiency and longer lifetime

VIBRATION REDUCTION SYSTEM

Counterbalance gear box for extremely low vibration

TOOL FREE BLADE CHANGE

For quick and secure blade changes

ADJUSTABLE PIVOTING SHOE

Control the cutting depth

ORBITAL ACTION

For faster, more aggressive cuts with on/off selector

VARIABLE SPEED CONTROL

Optimal speed for sawing different materials

INTEGRATED HOOK

Hang from a secure location

LED LIGHT

See the cut line more clearly

Specification

· Production of the control of the c	
Brushless	
0-3000 SPM	
29 mm	
Variable Speed	
Tool-less	
Pivoting	
430 mm	

Includes

- · Reciprocating Saw
- · Wood Cutting Blade
- · Hex Key

CR5406E-00 165MM CIRCULAR SAW SKIN



ADJUSTABLE FOOTPLATE

Allows for bevel cutting up to 50°

DEPTH ADJUSTMENT LEVER

For quick depth adjustment

BLOWER FUNCTION

Keeps line of sight clear for cutting

SAW LINE VISOR

Helps keep the cut straight

LOCK-OFF LEVER

For enhanced safety

LED LIGHT

See the cut line more clearly







Specification

Speed	4500 RPM
Blade	165 mm/24 T
Arbor	16 mm
Sawing Capacity at 90°	54 mm
Sawing Capacity at 45°	44 mm

Includes

- · 165mm Circular Saw
- · 24-Tooth Carbide Blade
- · Parallel Guide
- · Hex Key
- · Vacuum Adaptor
- Dust Bag









RS5829E-00 RECIPROCATING SAW SKIN

Features

STROKE LENGTH 25MM

High performance

VIBRATION REDUCTION SYSTEM

Counterweight balance for low Vibration

UP TO 3000 SPM

For fast and efficient cutting

TOOL FREE SYSTEM

Allows for quick blade change

ADJUSTABLE SHOE

For optimal use of blade

VARIABLE SPEED CONTROL

Optimal speed for sawing different materials

LED LIGHT

See the cut line more clearly

Specification

Speed	0-3000 SPM
Stroke Length	25 mm
Trigger	Variable Speed
Blade Change	Tool-less
Shoe	Pivoting
Length	390 mm

Includes

· Cordless Reciprocating Saw

21

- · Wood Cutting Blade
- · Hex Key



SR6603E-00 RANDOM ORBITAL SANDER SKIN











Features

BRUSHLESS MOTOR

More power, more efficiency and longer lifetime

RANDOM ORBIT FUNCTION

Vibrates and spins simultaneously reducing noticeable swirls and scratches

MICRO-FILTRATION DUST COLLECTION

For a clean working Environment

DIAL SPEED CONTROL

For maximum control and speed precision

HOOK AND LOOP PAD

Easily change sand paper

Specification

Speed	7000-11000 OPM
Pad Diameter	125 mm
Orbit Diameter	3.0 mm
Dust Box	With Micro-filter
Paper Attachment Type	Hook & Loop
Length	160 mm

Includes

- · Random Orbital Sander
- 5pcs Sanding Paper
 (2x 60 grit, 3x 120 grit)
- · Dust Box
- · Vacuum Adaptor

PL5938E-00 PLANER SKIN











Features

BRUSHLESS MOTOR

More power, more efficiency and longer lifetime

L+R CHIP EJECTION

Conveniently adjustable to the working situation

TCT BLADES

Reversible TCT blades for a long lifetime

CALIBRATED DEPTH ADJUSTMENT

Knob selects how much material to remove

LOCK-OFF SAFETY SWITCH

Prevents unintended startups

BUILT-IN WRENCH STORAGE

For easy and secure access

PARKING FOOT

Protects workpiece and planing blades

ALUMINIUM FOOT

Smooth results thanks to the aluminum foot

Specification

Speed	14,000 RPM
Planing Width	82 mm
Single Pass Depth Capacity	2 mm
Depth Adjustment	0.2 mm
Max Rabbet Depth	8 mm
Tool Size	294 x 167 x 187 mm

Includes

- · Planer
- · Parallel Guide
- · Dust Bag
- · Vacuum Adaptor
- · Rabbet Fence
- ·Spanner



0S5937E-00 MULTI TOOL SKIN

Features

BRUSHLESS MOTOR

More power, more efficiency and longer lifetime

OIS AND STARLOCK ACCESSORIES

Fits OIS and also compatible with Starlock basic accessory

VIBRATION REDUCTION SYSTEM

90% less vibration to work more comfortably compared to SKIL models without VRS feature

VARIABLE SPEED DIAL

More power, more efficiency and longer lifetime

3.6 DEGREE OSCILLATING ANGLE

High performance cutting, sanding, and scraping

TOOL-FREE BLADE CLAMP

For quick and secure blade changes attachments

CONSTANT SPEED TECHNOLOGY

Draws more power when needed to tackle tough materials

Specification

Motor	Brushless
Interface	12 Pin OIS Interface for Accessories
Oscillating Angle	3.6 Degrees
Variable 6 Speed Dial	11,000-17,000 OPM
Length	309 mm

Includes

- Multi Tool Sanding Paper (3x60 grit, 3x120 grit, 3x180 grit)
- · Sanding Pad
- · Bi-metal blade
- · HCS Segment Blade

OS5930E-OO MULTI TOOL SKIN

Features

DEPTH STOP

With variable depth for precise sawing and cutting

OIS AND STARLOCK ACCESSORIES

Fits OIS and also compatible with Starlock basic accessory attachments

VARIABLE SPEED DIAL

Choose the speed based on your project

OSCILLATING ANGLE LEFT AND RIGHT

High performance cutting, sanding, and scraping

SOFT START

Gradual run-up to maximum speed

ERGONOMIC DESIGN

Balanced and easy to handle

LED LIGHT

Turns on with trigger, stays lit for 10 seconds after release

Specification

Interface	12 PIN OIS Interface for Accessories
Oscillating Angle	3.6 Degrees
Variable 6 Speed Dial	11,000-16,000 OPM
Length	298 mm

Includes

- Cordless Multi Tool
- Sanding Paper (3x60 grit. 3x120 grit, 3x180 grit)
- Sanding Pad
- Bi-metal blade
- HCS Segment Blade
- · Vacuum Adaptor
- Depth Stop
- Hex Key









AG2907E-00 125MM ANGLE GRINDER SKIN

Features

BRUSHLESS MOTOR

More power, more efficiency and longer lifetime

DUAL FUNCTION LOCK-ON SWITCH

Prevents accidental start up and locks on for prolonged use

SOFT START

Gradual run-up to maximum speed without kickback

TOOL-LESS GUARD ADJUSTMENT

One handed release to quickly adjust position and removal of guard

ONBOARD WRENCH STORAGE

Conveniently located in side handle for easy access

3 SIDE HANDLE POSITIONS

Optimal grip at all times

OVERLOAD PROTECTION

Extends motor life

REMOVABLE DUST SCREENS

Prevents dust from getting in tool, removes for easy cleaning

Specification

Includes

Motor	Brushless	· 125mm Angle Grinder
Speed	8500 RPM	· Wrench Storage Handle
Wheel Diameter	125 mm	· Grinding Guard
Adjustable Guard	Tool-free	· Grinding Disc
Wrench	Integrated in Side Handle	· Wrench
Side Handle Positions	3	
Length	311 mm	

AG2902E-00 125MM ANGLE GRINDER SKIN

Features

DUAL FUNCTION LOCK-ON SWITCH

Prevents accidental start up and locks on for prolonged use

TOOL-FREE GUARD ADJUSTMENT

One handed release to quickly adjust position of guard

ONBOARD WRENCH STORAGE

Conveniently located in side handle for easy access

3 SIDE HANDLE POSITIONS

Optimal grip at all times

ENHANCED CONTROL

An easier and safer, soft start

Specification

Speed	8500 RPM
Wheel Diameter	125 mm
Adjustable Guard	Tool-free
Wrench	Integrated in Side Handle
Side Handle Positions	3
Length	285 mm















LH5523E-00 SPOT LIGHT SKIN

Features

BRIGHTEN YOUR WORK SPACE

This ultra-bright LED spotlight illuminates dark areas

EASY TO ADJUST

The 104 degree pivoting head allows you to shine the light in different directions.

2-STEP ILLUMINATION CONTROL

Choose the level of lighting you need based on project: 150 or 300 lumens

CONVENIENT STORAGE

Hanging hook on back can be used for space-conscious storage or for hands-free use.

COMPACT DESIGN WITH SOFT GRIP









Includes

· Spot Light

Power	300/150 LUMENS	
Run Time	24 hrs (low mode) with 2.5Ah Battery	
Head Rotation	104 Degrees	

LH5534E-00 DUAL HEAD FLOOD LIGHT SKIN

Features

UP TO 1800 LUMENS

Ultra bright, dual LED panels

THREE SETTINGS

Choose high, low or single light

PAIRS WITH ANY SKIL PWRCORE 20™ BATTERY

OVER 4.5 HOURS RUN TIME

Based on high setting for 5.0 AH battery

AUTO SHUT OFF

Lights turn off when panels are closed

LOW BATTERY WARNING

Lights dims twice when battery is low

MULTIPLE HANGING OPTIONS

Hidden hook in base, 2-position keyholes, or tripod mount

Specification

LEDX

Includes

· Dual Head Flood Light

Power 1800. 900. OR 450 LUMENS Light Settings Up to 4.5 Hours on High Setting Runtime with SKIL 20V 5.0Ah Battery Lower Panel 0-170° **Pivoting Angles** Upper Panel 0-270° Mounting Thread | 6.35 mm 217 mm

JB4712E-00 JOBSITE BLOWER SKIN











Features

BRUSHLESS MOTOR

More power, more efficiency and longer lifetime

COMPACT POWER

Provides power in a linear and lightweight design

3-SPEED SETTINGS

Delivers maximum output of 187 m³/h

VARIABLE SPEED TRIGGER

Provides greater control based on the application

LOCK-ON BUTTON

Reduces fatigue

RUBBER NOZZLE

Protects work surfaces

Specification

Motor	Brushless
Air Volume	187 m³/h
Speed Setting	High, Medium, Low
Switch	Variable Speed
Length	370 mm

27

Includes

- · Jobsite Blower
- · Jobsite Blower Rubber Nozzle
- · Extension Nozzle
- · Inflator/Deflator Adapter





Features

DIFFERENT ATTACHMENTS

For a wide variety of cleaning applications

DUST COLLECTION

Easy-to-clean dust container with dust-efficient filter

VA5936E-00 HANDHELD VACUUM CLEANER SKIN

SOFT GRIP

COMFORTABLE HANDLING

LIGHT WEIGHT

Compact lightweight design











Max Suction Power	3.8KPA
Dust Capacity	650 ml
Nozzle	32 mm Inner Diameter
Filter Bag	Fabric
Length	422 mm

Includes

- · Handheld Vacuum Cleaner
- · Crevice Nozzle
- · Extension Tube
- · Wide Nozzle





Features

DIGITAL PRESSURE GAUGE

Set and view PSI in real-time

DUAL POWER SOURCE

Operates with SKIL 20V battery or a car 12V power cord

IF5940E-00 DUAL FUNCTION INFLATOR SKIN

HIGH-PRESSURE MODE WITH AUTOMATIC SHUT OFF

Allows hands-free operation when inflating car, bike or equipment tires

ON-BOARD ADAPTER STORAGE

Keeps adapters handy

HIGH-VOLUME MODE

12V+20V Inflate and deflate large Inflatables

LED WORK LIGHT

Provides illumination in dark spaces

Specification

Pressure Air Volume Hose Length Vehicle Powe Tool Size

Includes

	Up to 160 PSI	· Dual Function Inflator
	800 L/min (High Volume)	· Presta Valve Adaptor
	66 mm	· Sports Ball Needle · Pinch Valve Adaptor
r	12V	· High Volume Hose
	300 x 135 x 200 mm	

AD5923E-OO USB CHARGING ADAPTOR SKIN



LED INDICATOR IN ON/OFF BUTTON

TWO USB PORTS FOR CHARGING TWO DEVICES



Weight







· USB Charging Adaptor



Features

BLUETOOTH TECHNOLOGY

Connect wirelessly up to 30 meters away

RO5028E-00 BLUETOOTH SPEAKER SKIN

BASS BOOSTER

Adjust the bass for optimum sound

USB PORT

Charges other devices

DUAL PASSIVE BASS RADIATORS

Quality sound powered by a SKIL PWRCore 20™ Lithium Battery

INTEGRATED STORAGE

Handy spot for a mobile device

AUXILIARY INPUT

Optional connection for your phone or MP3 player

Specification

n	C	l	u	d	е	S

29

· Bluetooth Speaker	
2 Emana Ailianu Cand	
· 3.5mm Auxiliary Cord	

ty	up to 30m	
	2.5", 10W	. 3.
	2.1A 5V	
	3.5 mm	

Bluetooth Connectivit Speaker **USB Port Auxiliary Input Unit Size** 120 x 178 x 127 mm

PWRCORE 20™

The **PWR**CORE 20^{TM} platform offers a complete line-up of outdoor power tools.

Effortlessly mow, trim, blow, shape your way to a perfectly manicured lawn.









DIGITAL BRUSHLESS MOTOR

Provides high performance and extended tool life.*

*Not on all Products



PWRCORE 20" LITHIUM

Patented battery technology stays cooler and maximises power, so you get longer run times and 2x the battery life.



Auto**PWR**JUMP" CHARGER

Auto**PWR**JUMP™ boosts the battery power in 6 minutes giving enough power to drive up to 100 screws.*

*Based on 2.5Ah battery



PWRCORE 20" SYSTEM

Mowing, cutting, trimming, blowing - SKIL 20V system has it covered and keeps growing.



43CM MOWER

PM4912E-00 SKIN **PM4912E-20** KIT











30CM LINE TRIMMER

LT4820E-00 SKIN **LT4820E-10** KIT









Features

43CM MOWING WIDTH

BRUSHLESS MOTOR

More power, more efficiency and longer lifetime

25-75MM CUTTING HEIGHT

Central handle to select from 6 height-of-cut positions

40v max performance, powered by dual 20V battery system

TELESCOPIC HANDLES

Quick-release telescopic handles

The mulching plug blocks the grass collecting channel to naturally fertilize your lawn

GRASS GUIDE

Mow right up to the edge and around flowerbeds

LED charger status indicators show how much power is left **Skin Includes**

FULL INDICATOR

See at a glance when it's time to empty the grass box

EASY STORAGE

Orderly, space-saving tool storage

Specification

43 cm
Up to 750 m ²
Up to 25min
6 Cutting Height Settings, 25-75 mm
50 L
2-in-1 Mulching or Bagging (with rear-discharge capability)
Fold-Flat, Upright Storage
Telescopic Handle
910 x 470 x 350 mm

Kit Includes

- · 40V (2x20V) Mower
- · Mulching Plug
- · Grass Box

- · 40V (2x20V) Mower
- · 2pcs 20V 5.0Ah Battery
- · Dual Charger
- · Mulching Plug
- · Grass Box

Features

30CM CUTTING WIDTH

For efficient trimming

AUTOMATIC LINE FEEDING FOR

UNINTERRUPTED TRIMMING

FAST SWITCHING BETWEEN EDGING AND TRIMMING FUNCTIONS

EASY TO MANOEUVRE, MORE CONVENIENT FOR EDGING

MORE VERSATILE TRIMMING

ERGONOMIC HANDLE

Optimal grip at all times

EASY STORAGE

Orderly, space-saving tool storage

Specification

Cutting Swath	30 cm
Trimmer Line	1.6 mm
Line Feed	Auto Feed
Line Load	Open and Wind
Net Weight	1.7 kg

Skin Includes

· Storage Hook

· Spool

Kit Includes · 20V 30cm Line Trimmer · 20V 30cm Line Trimmer · 20V 2.5Ah Batterv

· Fast Charger

· Storage Hook

· Spool




55CM HEDGE TRIMMER

HT4222E-00 SKIN **HT4222E-10** KIT









35CM CHAIN SAW

CS4556E-00 SKIN **CS4556E-20** KIT









Features

LASER-CUT, DIAMOND-GROUND BLADE **ENSURES EXCELLENT CUTTING QUALITY**

CUTS LARGE BRANCHES UP TO 20MM THICK

SAWING FUNCTION

Slices through stiff branches

BLADE TIP PROTECTOR

Protects the blade when working along walls and paths

EASY STORAGE

Orderly, space-saving tool storage

Specification

SPM	2800 spm
Blade Length	550 mm
Cutting Capacity	20 mm
Blade Type	Single Side Dual-Action
Blade	Laser-cut Blade
Net Weight	2.6 kg

Skin Includes

Kit Includes

- · 20V Hedge Trimmer
- · Blade Cover
- · Storage Hook
- · 20V Hedge Trimmer
- · 20V 2.5Ah Battery

- · Fast Charger
- · Blade Cover
- · Storage Hook

Features

40V MAX PERFORMANCE. POWERED BY DUAL 20V BATTERY SYSTEM

BRUSHLESS MOTOR

More power, more efficiency and longer lifetime

35CM OREGON® BAR AND CHAIN

TOOL-LESS CHAIN TENSIONING FOR EASY ADJUSTMENT

FAST STOP SYSTEM AND KICK-BACK BRAKE

AUTOMATIC CHAIN LUBRICATION

ERGONOMIC GRIP FOR EASY HORIZONTAL SAWING

EASY STORAGE

Orderly, space-saving tool storage

Specification

Bar Length	35 cm
Chain Gauge	1.1 mm
Chain Pitch	9.5 mm
Oil Tank	200 ml
Net Weight	3.5 kg

Skin Includes

- · 40V(2x20V) Chain Saw
- · Chain Guard
- · Storage Rail
- · Storage Hook

Kit Includes · 40V(2x20V) Chain Saw

- · 2pcs 20V 2.5Ah Battery
- · Dual Charger
- · Chain Guard
- · Storage Rail
- · Storage Hook

SKIL

680 M³/H BLOWER **BL4714E-00** SKIN **BL4714E-10** KIT









Features

BRUSHLESS MOTOR

More power, more efficiency and longer lifetime

680 M³/H FOR CLEARING POWER AXIAL FAN

High air volume over a wider area

SPEED CONTROL

Finer control of air speed and volume during use

REDUCTION NOZZLE

Produces a precise airflow for wet leaves

EASY STORAGE

Orderly, space-saving tool storage


Specification

Voltage	20V
Motor	Brushless
Air Volume	680 m³/h
Speed Control	Variable
Net Weight	2 kg

Skin Includes

Kit Includes

- · 20V Blower
- lower · 20V Blower
- ·Nozzle
- · 20V 5.0Ah Battery
- · Storage Hook
- Fast ChargerNozzle
- · Storage Hook



PWRCORE 20™ BATTERIES & CHARGERS

Get up to speed fast and keep working longer with SKIL Batteries and Chargers.





BY5197E-03 2.5AH LITHIUM BATTERY

Features

PWRCORE™ LITHIUM TECHNOLOGY

Industry leading battery technology wraps each cell with cooling material to keep the battery powering on for 25% longer run time compared to standard battery technology

FUEL GAUGE

LED charger status indicators show how much power is left

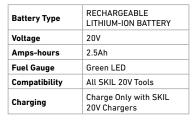
2 X BATTERY LIFE

SKIL's Patented technology extends the battery life twice as long compared to standard battery technology

Specification

Includes

· 2.5Ah Lithium battery







5.OAT

SC5358E-O1 FAST CHARGER

Features

PWRCORE 20™ SYSTEM

Use with SKIL PWRCore 20™ Batteries

LED CHARGING STATUS

Indicates when charging is complete

Includes

· Fast Charger



BY5196E-03 5.OAH LITHIUM BATTERY

Features

PWRCORE™ LITHIUM TECHNOLOGY

Industry leading battery technology wraps each cell with cooling material to keep the battery powering on for 25% longer run time compared to standard battery technology

FUEL GAUGE

LED charger status indicators show how much power is left

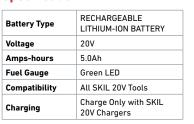
2 X BATTERY LIFE

SKIL's Patented technology extends the battery life twice as long compared to standard battery technology

Specification

Includes

 $\cdot \, 5.0 \text{Ah Lithium battery}$









*Based on 2.5Ah battery

QC5360E-01 AUTO PWRJUMP CHARGER

Features

PWRCORE 20™ SYSTEM

Use with SKIL PWRCore 20™ Batteries

AUTO PWRJUMP™ CHARGING

Charges a fully depleted battery to 25% in just 6 minutes*, or 100% battery in 40 minutes

LED CHARGING STATUS

Indicates when charging is complete

Includes

· Auto PWRJUMP™ Charger











*Based on 2.5Ah battery

QC5359E-00 DUAL PWRJUMP™ CHARGER SKIN

Features

PWRCORE 20™ SYSTEM

Use with SKIL PWRCore 20™ Batteries

AUTO PWRJUMP™ CHARGING

Charges a fully depleted battery to 25% in just 6 minutes*, or 100% battery in 40 minutes

LED CHARGING STATUS

Indicates when charging is complete

CHARGE ONE OR TWO BATTERIES WITHIN THE SAME TIME

Includes

· Dual PWRJUMP™ Charger

Specification

AL	5050505.04	0050/05 04	0050505 00
Charger Model	SC5358E-01	QC5360E-01	QC5359E-00
Charge Time	2.5Ah Battery in 80 minutes 5.0Ah Battery in 130 minutes	2.5Ah Battery in 40 minutes 5.0Ah Battery in 60 minutes	2.5Ah Battery in 40 minutes 5.0Ah Battery in 60 minutes
Input Power	60W	150W	300W
Back Keyholes for Wall Mounting	YES	YES	YES
Compatibility	All SKIL 20V Batteries	All SKIL 20V Batteries	All SKIL 20V Batteries







*Based on 2.5Ah battery

CB7563E-10 BATTERY PACK & CHARGER KIT

Battery Features

PWRCORE™ LITHIUM TECHNOLOGY

Industry leading battery technology wraps each cell with cooling material to keep the battery powering on for 25% longer run time compared to standard battery technology

FUEL GAUGE

2 X BATTERY LIFE

SKIL's Patented technology extends the battery life twice as long compared to standard battery technology

Charger Features

PWRCORE 20™ SYSTEM

Use with SKIL PWRCore 20™ Batteries

AUTO PWRJUMP™ CHARGING

Charges in just 6 minutes*, or 100% battery in 40 minutes

LED CHARGING STATUS

Indicates when charging is complete

Specification

Battery		
Battery Type	Rechargeable Lithium-Ion Battery	
Voltage	20V	
Amps-hours	2.5Ah	
Fuel Gauge	Green LED	
Compatibility	All SKIL 20V Tools	
Charging	Charge Only with SKIL 20V Charger	
Charger		
Charge Time	2.5Ah Battery in 40 Minutes 5.0Ah Battery in 60 Minutes	
Input Power	150W	
Back Keyholes for Wall Mounting	YES	
Compatibility	All SKIL 20V Batteries	
Charge Time	2.5Ah Battery in 40 Minutes 5.0Ah Battery in 60 Minutes	
Input Power	150W	

Includes

- · 20V 2.5Ah Battery
- · 20V Auto PWRJUMP™ Charger



SMB1700 MOWER BLADE

Features

Exclusively for SKIL 43CM 2X20V Mower PM4912E-00



STS1200 LINE TRIMMER SPOOL

Features

Exclusively for SKIL 30cm Line Trimmer LT4820E-00 Ø1.6mm x 5M Nylon Line Quick and Easy Spool Replacement



SBR1400 CHAIN SAW BAR

Features

Reversible Robust Design
Lightweight
Double Guard Bars
Narrow-Kerf Sprocket Nose
OREGON® Micro-Lite Narrow-Kerf Cutting System



SCN1400 CHAIN SAW CHAIN

Features

Low Kickback Design 1.1mm (.043-inch) Gauge 9.5mm (3/8-inch) Low Pro Pitch OREGON® Micro-Lite Narrow-Kerf Cutting System



SKIL WARRANTY POLICY

For all SKIL warranty & enquiries, please contact 1300 01 SKIL (1300 01 7545) Monday to Friday 9:00am to 5:00pm EST Chervon Australia Pty Ltd ABN 36 165 077 501 ("Chervon") warrants to the original domestic purchaser that this product will be free from defects in materials and workmanship for 5 years from date of purchase, and any battery or charger will be free from defects in materials and workmanship for 3 years from date of purchase. Consumables will be covered by a 3-month warranty and a complete list can be found inside the manual. Notwithstanding the foregoing, if a SKIL® consumer Power Tool is used for industrial, professional or commercial purposes, the foregoing warranty will apply for a duration of ninety days from the date of purchase. This ninety-day commercial warranty pertains to the SKIL® Power Tool range only. This SKIL product warranty is only applicable to purchases from authorised SKIL retailers. This warranty will not apply to SKIL products that are purchased from Amazon, eBay and any other non-authorised online retailer. This SKIL product warranty does not apply to any parallel imported product and does not apply to any SKIL products that are not purchased from an authorised SKIL retailer. To make a claim, return the faulty item together with proof of purchase directly to your closest service agent or to the place of purchase. Any handling and transportation costs (and other expenses incurred in claiming this warranty) are not covered by this warranty and will not be borne by Chervon. The replacement product or part or repaired product will be made available for your collection at an address nominated by Chervon. Where a valid warranty claim is made, Chervon will replace the defective product or repair the fault. Where the product is repaired, Chervon may use refurbished parts. This warranty does not cover normal wear and tear, misuse or abuse. This warranty may also be further limited or voided as specifically detailed in the product Manual. Chervon has no other liability under this warranty. The benefits to you given by this warranty are in addition to other rights and remedies imposed by State and Federal legislation that cannot be excluded. Our goods come with guarantees that cannot be excluded under the Australian Consumer Law. You are entitled to a replacement or refund for a major failure and compensation for any other reasonably foreseeable loss or damage. You are also entitled to have the goods repaired or replaced if the goods fail to be of acceptable quality and the failure does not amount to a major failure. Chervon Australia Pty Ltd, Unit 14, 5 Kelletts Road, Rowville, VIC. 3178. Ph; 1300 01 SKIL (1300 01 7545). Email: support@skil.com.au







Customer Service 📞 Australia: 1300-01-SKIL (7545)







